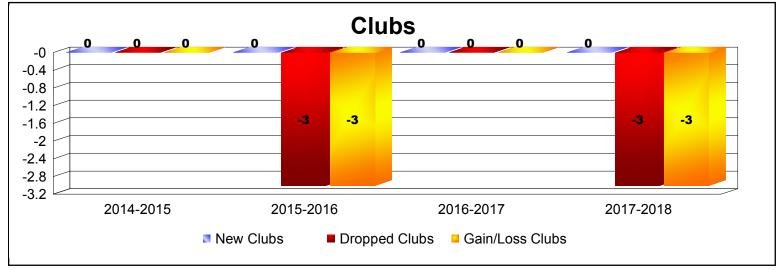
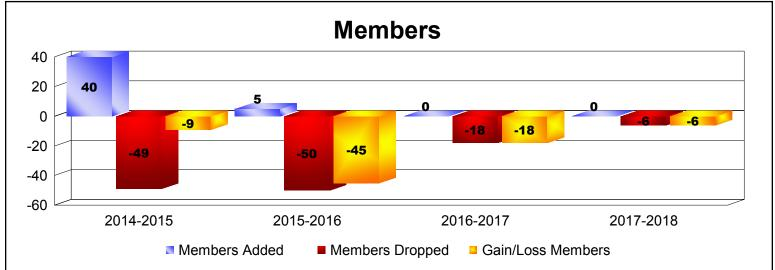
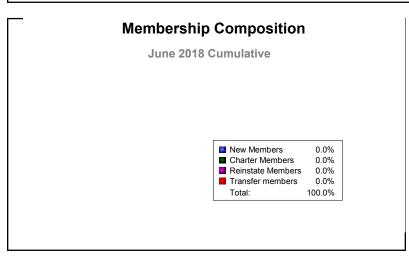
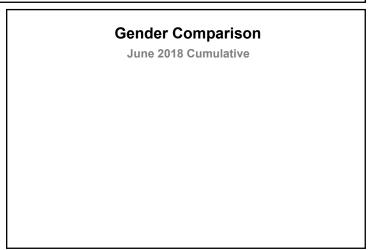
**Disbanded Districts**As of June 2018 Cumulative

| Year      | New<br>Clubs | Dropped<br>Clubs | Gain/<br>Loss<br>Clubs | New<br>Members | Charter<br>Members | Reinstate<br>Members | Transfer<br>Members | Total<br>Member<br>Added | Total<br>Members<br>Dropped | Gain/<br>Loss<br>Members |
|-----------|--------------|------------------|------------------------|----------------|--------------------|----------------------|---------------------|--------------------------|-----------------------------|--------------------------|
| 2014-2015 | 0            | 0                | 0                      | 36             | 0                  | 4                    | 0                   | 40                       | -49                         | -9                       |
| 2015-2016 | 0            | -3               | -3                     | 5              | 0                  | 0                    | 0                   | 5                        | -50                         | -45                      |
| 2016-2017 | 0            | 0                | 0                      | 0              | 0                  | 0                    | 0                   | 0                        | -18                         | -18                      |
| 2017-2018 | 0            | -3               | -3                     | 0              | 0                  | 0                    | 0                   | 0                        | -6                          | -6                       |
| Average   | 0            | -2               | -2                     | 10             | 0                  | 1                    | 0                   | 11                       | -31                         | -20                      |









MBR0065 Page 1 of 1 10/3/2019 3:11:35PM